



## TABLE OF CONTENTS

UNIFORM SUPPLIERS & GUIDELINES
Uniform Dress Code and Appearance
NON-UNIFORM EVENTS
Dress Code Classifications6Dress Code for Events7
GIRLS UNIFORM
K - 6th Grades       9         7th - 8th Grades       10         9th - 12th Grades       11
BOYS UNIFORM
K- 6th Grades       13         7th - 8th Grades       14         9th - 12th Grades       15
SOCKS AND SHOES
Socks.       16         Shoes       17
IN THE CLASSROOM
Accessories, Coats, Backpacks, etc

## THE AMBROSE SCHOOL

#### WHY WE WEAR UNIFORMS

Since its inception, The Ambrose School has been committed to uniform clothing for its students. This policy has four fundamental benefits.

- 1. Uniforms prevent the application of subjective standards of dress in the classroom. Parents, students, and teachers know that the uniform meets the school's standards of modesty.
- 2. Uniforms are a positive influence in the school. The Ambrose School places particular value on a structured learning environment. A child learns that when wearing an Ambrose uniform, he will engage in studious activity. Teachers have noted the advantage of uniforms in the instructional setting. This environment makes it easier for The Ambrose School to complete its primary task—the education of children.
- 3. Uniforms encourage a community spirit, where individuality is sacrificed for the good of the group. This removes the potential distraction of what clothing other students are wearing. This also sets our group of students apart from other schools, encouraging each student to operate as a part of a body.
- 4. Uniforms usually decrease the cost of clothing. Our uniform guide shows the dress requirements for each grade. Parents can typically purchase two to three sets of uniforms to last throughout the school year. If parents are interested in purchasing or selling used uniforms, we have a Uniform & Logowear Store at our Locust Grove Campus where parents can consign and/or purchase used items.

## UNIFORM SUPPLIERS & GUIDELINES < < < < < <







#### **UNIFORM PIECES**

All uniform pieces may be purchased through Educational Outfitters, except the letterman's jacket (see page 18).

#### CONTACT

- Online at: boise.educationaloutfitters.com
- · Call 208-515-2444
- Located at 9543 W. Emerald, Suite 105, Boise, ID 83704

#### **UNIFORM PIECES**

A few uniform pieces can also be ordered through Lands' End.

#### Girls

- 5th & 6th grade polo shirts
- · White formal shirts
- Socks

#### Boys

- Khaki pants and shorts
- · Oxford formal shirts
- Leather belts
- Socks

#### CONTACT

Make sure you create an account for your student before looking at uniform options. To order the approved style, go to:

- · landsend.com
- · Create an account
- Find your school under uniforms
- · Create a profile for your student
- Purchase the approved item

#### UNIFORM PIECES

All uniform pieces are available with the exception of the navy zip jacket with crest (see page 18).

#### CONTACT

· Online at flynnohara.com

If you have any questions, please contact our Uniform Coordinator at uniformcoordinator@theambroseschool.org.



AII visible uniform items must be purchased from our approved uniform suppliers. Please note that Old Navy is not one of our approved uniform suppliers.

**Pre-K** student uniforms are simplified and do not have to be purchased from our uniform vendors. Ask for the Pre-K Uniform Guide for more details.

## UNIFORM DRESS CODE AND APPEARANCE

>>>>>>>

Uniforms, including shoes, shall be worn as intended and kept neat, clean, and in good condition—this includes missing buttons. (Check with the Uniform & Logowear Store for button replacements.)

#### GIRLS JUMPERS, SKIRTS, AND KILTS

 The hemline must reach to the knee. Ordering a larger size will not make the skirt longer. You must order the tall (XL) which is 2" longer.

#### **BOYS PANTS**

- No excessively short pants, this means no rolling the bottoms—they should reach at least the top of the shoe. We realize that boys grow quickly, and by spring, they sometimes have "high waters." If this is the case, please purchase new (or used) pants if the hemline is more than 1" above the top of the shoe.
- No excessively tight or baggy pants. No undergarment or pocket lines should show because the fabric is too tight. Stand straight and pinch 1/2" to 1 inch of fabric on either side of the thigh—if it is less than that, the pants are too tight.
- · No denim or denim-like fabric.
- · No cargo pockets.
- · No holes or stains.

# WHAT TO WEAR AND WHEN TO WEAR IT

**Wednesday is formal day** at The Ambrose School. All students on all campuses must wear their formal uniform every Wednesday. Informal options cannot be worn on Wednesdays.

>>>>>>>

#### REQUIRED FORMAL UNIFORMS

- Every Wednesday (it may also be worn every day of the week)
- Special school events, field trips, or community events will require a formal uniform unless otherwise specified by the teacher.

#### OPTIONAL INFORMAL UNIFORMS

- · Monday, Tuesday, Thursday, and Friday
- Boys **shorts** may be worn on non-formal days before fall break and after spring break.

#### ARCHER LOGOWEAR

- Archer athletic logowear may be worn in the classroom for dedicated events and spirit days.
- Upper school students may wear Archer sweatshirts and hoodies in the classroom every Friday after Christmas break and before spring break.

#### HOUSE LOGOWEAR (UPPER SCHOOL ONLY)

- House logowear may be worn for House sports.
- House hoodies may be worn in the classroom every Friday after Christmas break and before spring break.







## DRESS CODE CLASSIFICATIONS

#### CASUAL

Spirit Day or Fall Dance

A casual dress code refers to clothing that is informal and comfortable yet clean with no holes, rips, or tears. (Jeans, t-shirt, etc.) Sweatpants, joggers, or pajama pants are not allowed unless otherwise specified.

#### **BUSINESS CASUAL**

Graduation

Business casual typically means collared shirts with pants or skirts. It is the equivalent to our informal uniforms.

#### **GIRLS ATTIRE**

- Skirt or dress pants
- Collar shirt, knit shirt or sweater (no sleeveless)
- Dress (middle of the knee or longer)
- Dress shoes (flats or heels)

#### **BOYS ATTIRE**

- Slacks or khakis
- Dress shirt, casual button-down shirt, or polo shirt
- Tie (optional) required for graduation
- Optional sportcoat or blazer
- Dress shoes (no sneakers)

#### **BUSINESS FORMAL**

Junior/Senior Thesis

Business formal is characterized by a suit jacket with matching pants or a skirt. The darker the suit, the more formal. It is the equivalent to our formal uniforms.

#### **GIRLS ATTIRE**

- Pant suit or skirt suit (must reach the middle of the kneecap or longer)
- Dress with jacket (must reach the middle of the kneecap or longer)
- Jumpsuit with jacket
- Dress shoes (flats or heels)

#### **BOYS ATTIRE**

- · Business suit
- Matching vest (optional)
- · Dress shirt
- Tie
- Dress shoes (no sneakers)

#### SEMI-FORMAL

Winter Dance

Our semi-formal dress code is best described as being more formal than what you would wear to an office, but slightly less formal than what you would wear to a formal event.

#### **GIRLS ATTIRE**

- Short to tea length dress (no shorter than 2" above the kneecap)
- Dressy separates (skirt or pants and top)
- · Pantsuit or jumpsuit
- Dress shoes (flats or heels)

#### **BOYS ATTIRE**

- Slacks
- Button down dress shirt
- Sportcoat or blazer (optional)
- Vest (optional)
- Dress shirt
- Tie or bow tie
- Dress shoes (no sneakers)

#### FORMAL

Protocol

Formal attire is what you would wear to a fancy evening event like Protocol.

#### GIRLS ATTIRE

- Tea length to floor length dress or gown
- Sandals, flats, or heels

#### **BOYS ATTIRE**

- Suit
- Matching vest (optional)
- · Dress shirt
- · Tie or bow tie
- Dress shoes (no sneakers)

\$ 4

## 

Below are the requirements for every school event or themed day held on campus. Typically, these are events that are considered to be casual dress events. This includes, but is not limited to: Spirit Days, class-themed days (Egyptian Day, etc.), Western Day, or Unity Week.

#### DRESS CODE FOR EVENTS

#### TOPS

- · No tight or see-through shirts.
- · Sleeveless shirts are not allowed.
- The front and back necklines of tops must be modestly cut.
- · No midriffs showing.

#### **BOTTOMS**

- Students must wear loose-fitting pants or shorts, with **shorts longer than the tips of their fingers** when their arms are fully extended down their legs (this includes running shorts).
- Leggings can **only** be worn under a skirt or dress.
- No undergarment or pocket lines should show because the fabric is too tight.
- Dresses and skirts are not shorter than 2" above the kneecap.
- Sweatpants, joggers, or pajama pants are not acceptable unless otherwise specified.

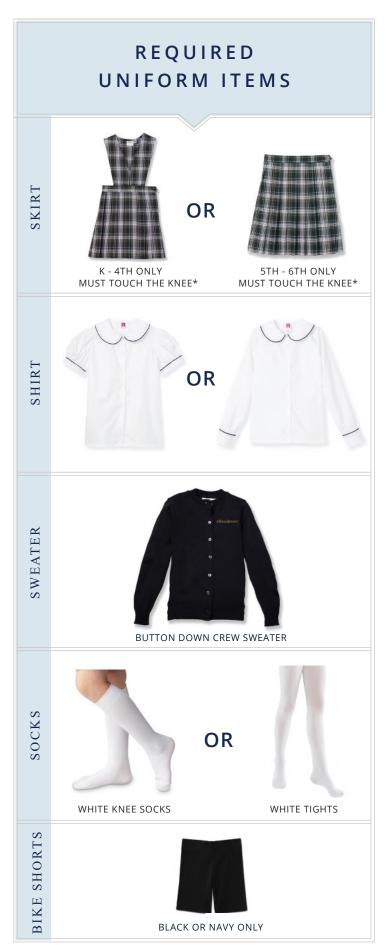
#### SHOES

• Shoes must be closed-toe with heels no taller than 1/2".


#### GENERAL GUIDELINES

- Students are asked to dress appropriately for the event's decorum.
- Legalistic arguments about these rules will not be well received. Ask
  yourself why you want to wear something. If your motivation might be
  "to be noticed," you're probably on the wrong track.



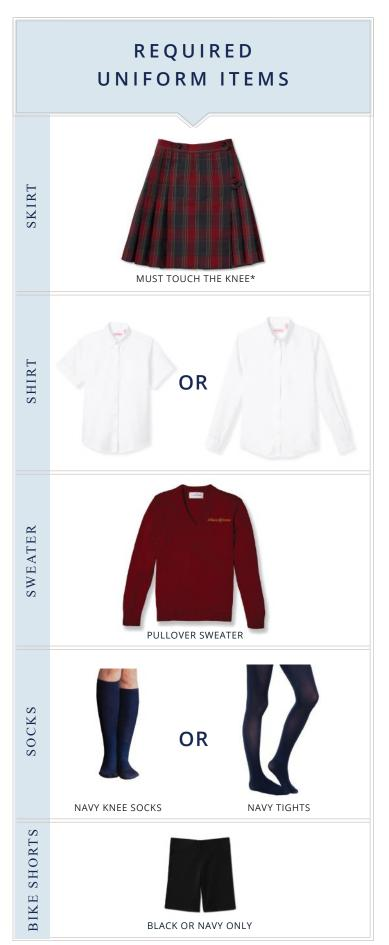


See page 16 & 17 for sock and shoe requirements.




\*Ordering a larger size will NOT make the skirt longer. You need to order the tall.



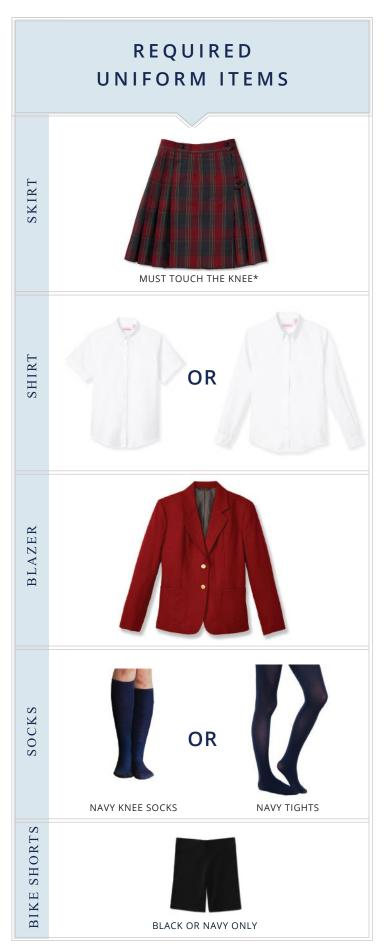


See page 16 & 17 for sock and shoe requirements.



\*Ordering a larger size will NOT make the skirt longer. You need to order the tall.

7TH-8TH GIRLS



See page 16 & 17 for sock and shoe requirements.

## **OPTIONAL ITEMS**


(PIECES THAT CAN BE WORN ON NON-FORMAL DAYS)



\*Ordering a larger size will NOT make the skirt longer. You need to order the tall.

9TH-12TH GIRLS





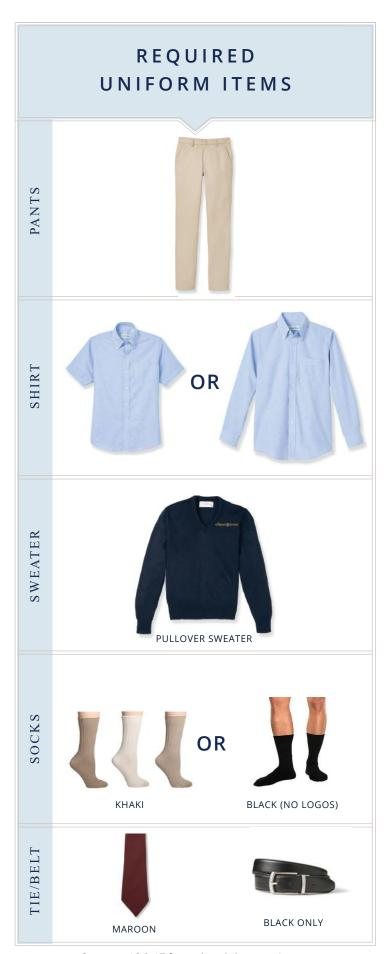
See page 16 & 17 for sock and shoe requirements.



\*Elastic waist are for kindergarten students only.

\*\*Shorts may be worn on non-formal days before fall break and after spring break.

K-6TH BOYS

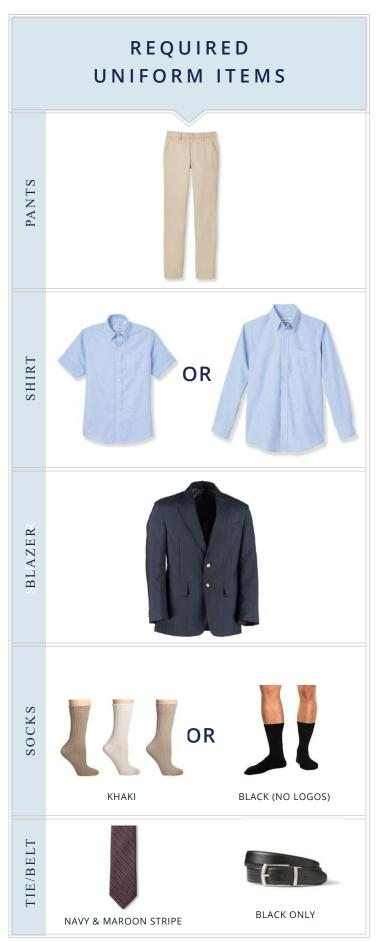


See page 16 & 17 for sock and shoe requirements.




\*\*Shorts may be worn on non-formal days before fall break and after spring break.





See page 16 & 17 for sock and shoe requirements.



\*\*Shorts may be worn on non-formal days before fall break and after spring break.

9TH-12TH BOYS

# SOCK REQUIREMENTS








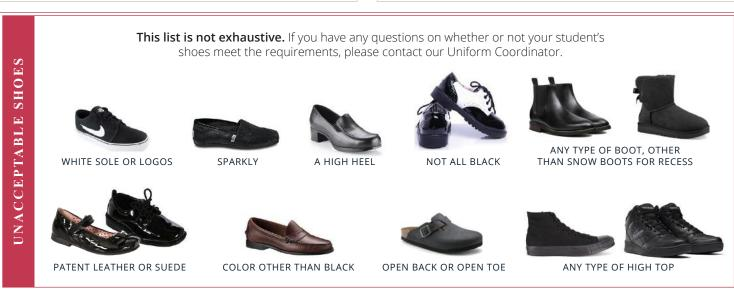




## SHOE REQUIREMENTS







# ACCEPTABLE IN CLASS ON ALL DAYS



7TH-8TH GRADES



Formal school uniform sweaters and upper school blazers are acceptable outerwear for the classroom on all days of the week. Archer and House logo wear are acceptable on Fridays after Christmas break, until spring break.



OPTIONAL OUTERWEAR

Letterman's jackets are only available to 9-12 students that have lettered in a sport. Order through Jostens. See the Uniform Coordinator for details.





9TH-12TH GRADES

## 

One social dynamic common in school is the "haves" and "have-nots" dynamic. Among Christians, this entails more of an "allows" and "allows -not" dynamic, depending on the cultural values of a particular family. Cliques might begin to form based on how "cool" different students are, which often ties to how much pop culture the student brings to school. When this happens, one small group begins to snub the others, and class unity is disrupted. The Ambrose School does not wish to foster an environment where this attitude can prosper.



### ACCESSORIES, COATS, BACKPACKS, ETC.

The Ambrose School seeks to provide an environment free from distractions that discourage cliques or coveting the current trend.

- All lunch boxes and backpacks must be plain, solid colors or patterns.
- These items and non-uniform coats may not be branded with cartoon characters, rock stars, movie stars, or large commercial brands (normal small branding of the items is okay).
- We strive to provide a "pop culture-free zone." Rather than a judgment against all pop culture, we simply want students to learn in an environment free from distractions. This helps prevent our environment from becoming inundated with the latest trends.
- Some teachers may decide not to allow certain toys at recess. While reasons
  for this constraint may seem unclear, these cultural intrusions can adversely
  affect the dynamic of our school environment.

45.0		aare.	30.9	<b>(((</b>	<b>///</b>	<b>~</b> ~	<b>///</b>	<b>~</b>	<<
<b>(((</b>	<b>///</b>	<b>~</b>	<b>///</b>	<b>///</b>	<b></b>	<b>~</b> ~~	<b>///</b>	<b></b>	<<<
<b>(</b> ((	<b>///</b>	<b>///</b>	<b>///</b>	<b>///</b>	<b>(((</b>	<b></b>	<b>///</b>	<b>(((</b>	(((
(((	<b>~</b>	<b>(((</b>	<b>(((</b>	<b>(((</b>	<b>///</b>	<b>///</b>	<b>~</b> ~	<b>///</b>	<<<
(((	<b>///</b>	<b>(((</b>	<b>(((</b>	<b>(</b> ((	<b>(((</b>	<b>///</b>	<b>~</b> ~	<b>///</b>	<<<
<b>///</b>	<b>~</b> ~	<b>(((</b>	<b></b>	<b></b>	<b>~</b>	<b>~</b>	<b>~</b>	<b>///</b>	<<<
///	111	///	///	///	///	///	///	///	///



## THE AMBROSE SCHOOL

6100 N. Locust Grove, Meridian, Idaho 83646 ph (208) 323-3888 | theambroseschool.org

Uniform Coordinator uniformcoordinator@theambroseschool.org